

EYP-RWL-1060-00750-4000-FLW01-0006

Revision 0.90

SINGLE MODE LASER DIODES Fabry-Perot Laser



19 09 2018

Application	-
Sensing	

Absolute Maximum Ratings

Parameter	Symbol	Unit	min	typ	max
Storage Temperature	Ts	°C	-40		85
Operational Temperature at Case	T _C	°C	-20		60
Forward Current	١ _F	mA			950
Reverse Voltage	V _R	V			2
Output Power	P _{opt}	mW			680

Recommended Operational Conditions

Parameter	Symbol	Unit	min	typ	max
Operational Temperature at Case	T _C	°C	0		50
Forward Current	١ _F	mA			940
Output Power	P _{opt}	mW	650		

Characteristics at 25° C at Begin Of Life

Parameter	Symbol	Unit	min	typ	max
Center Wavelength	λ _c	nm	1050	1060	1070
Spectral Width (FWHM)	Δλ	nm		0.3	3
Temperature Coefficient of Wavelength	dλ / dT	nm / K		0.3	
Output Power @ I _F = 940 mA	P _{opt}	mW	650		
Slope Efficiency	η_{d}	W / A		0.9	
Threshold Current	I _{th}	mA		65	
Cavity Length	L	μm		4400	
Polarization	L	μm		TE	
Beam Propagation Factor	M ²			1.2	
Divergence parallel	$\Theta_{ }$	0		8	
Divergence perpendicular	Θ_{\perp}	0		28	

C C C C

Measurement Conditions / Comments

Stress in excess of one of the Absolute Maximum Ratings may damage the laser. Please note that a damaging optical power level may occur although the maximum current is not reached. These are stress ratings only, and functional operation at conditions beyond those indicated under Recommended Operational Conditions is not implied.

Measurement Conditions / Comments	

measured with integrating sphere

N

Measurement Conditions / Comments

total output measured with integrating sphere

E field parallel to the base plate of the package

FWHM FWHM

nd is sub

ally ad



EYP-RWL-1060-00750-4000-FLW01-0006

Revision 0.90

SINGLE MODE LASER DIODES Fabry-Perot Laser

Package Dimensions					
Parameter	Symbol	Unit	min	typ	max
Height of Emission Plane	h _{EP}	mm		4	

Package Pinout

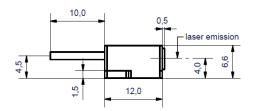
Pin 1 (isolated from case)	Anode (+)
Pin 2 (isolated from case)	Cathode (-)

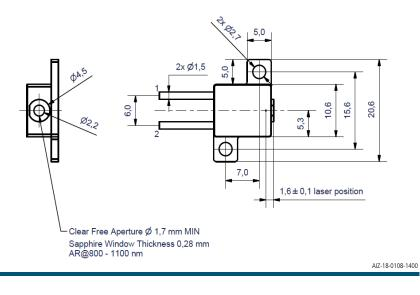


Measurement Conditions / Comments

Anode (+)

Package Drawings









19.09.2018

EYP-RWL-1060-00750-4000-FLW01-0006

Revision 0.90

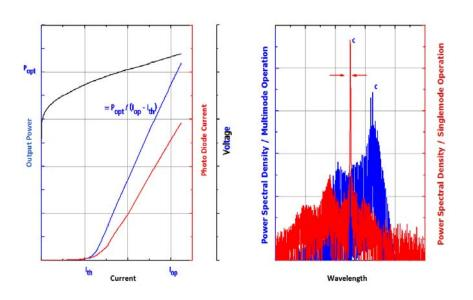
SINGLE MODE LASER DIODES Fabry-Perot Laser



eagleyard



Typical Measurement Results




Unpacking, Installation and Laser Safety

Unpacking the laser diodes should only be done at electrostatic safe workstations (EPA). Though protection against electro static discharge (ESD) is implemented in the laser package, charges may occur at surfaces. Please store this product in its original package at a dry, clean place until final use. During device installation, ESD protection has to be maintained.

The RWL diode type is known to be sensitive against thermal stress. It should not be operated without appropriate injection from a seed laser. Operating at moderate temperatures on proper heat sinks will contribute to a long lifetime of the diode. The chip should be protected against moisture. A water vapor content below 5000 ppm is recommended for applications with high reliability requirements.

The laser emission from this diode is close to the invisible infrared region of the electromagnetic spectrum. Avoid direct and/or indirect exposure to the free running beam. Collimating the free running beam with optics as common in optical instruments will increase threat to the human eye.

Each laser diode will come with an individual test protocol verifying the parameters given in this document.





This data sheet will be electronically administered Rudower Chaussee 29 12489 Berlin GERMANY

fon +49. 30. 6392 4520 info@eagleyard.com fax +49. 30. 6392 4529 www.eagleyard.com

